CDL046... Cap. 1 • 73

"A09" DC COILS CAP. 1 • 73 CONNECTORS STANDARD CAP. 1 • 20

ORDERING CODE

CDL) Stackable circuit selector valve

04 Size NG04

6 No. of way (single element)

W Threaded connectors 1/4" BSP

I Internal drainage

No. of elements: 1 / 2 / 3 / 4

Voltage (Tab. 1)

Variants (Tab. 2)

Serial No.

1

CDL046... STACKABLE CIRCUIT

SELECTOR VALVES

The stackable circuit selector valves, type CDL.04.6, allows one single drive of 5 users with 4 elements connected in series.

As they are moved from high performances solenoids they don't need the external drainage.

Additionally, beyond having a reduced and compact dimensions, they can manage high hydraulic powers with a minimal pressure drop. The body valve is white zinc plated.

Max. pressure 250 bar 20 l/min Max. flow Overlap positive Hydraulic fluids Mineral oils DIN 51524 Fluid viscosity $10 \div 500 \text{ mm}^2/\text{s}$ Fluid temperature -25°C ÷ 75°C Ambient temperature -25°C ÷ 60°C Max. contamination level class 10 in accordance NAS with 1638 with filter $\beta_{25} \ge 75$ see "Overall dimension"

Tab.1 - A09 (27 W) Coll

L 12V 4 14V M 24V N 48V* 115Vac/50Hz 120Vac/60Hz with rectifier	DC VOLTAGE **							
M 24V 120Vac/60Hz								
with rootifier	٦							
N 48V* with rectifier								
P 110V* 230Vac/50Hz								
Z 102V* ← 240Vac/60Hz								
X 205V*← with rectifier								
W Without DC coil	Without DC coil							
Voltage codes are not stamped on the plate, their are readable on the coils.								

- * Special voltage
- **Technical data see page Cap.I 73
- The AMP Junior coil, the Deutsch coil with bidirectional diode and the coil with flying leads (with or without diode) coils are available in 12V or 24V DC voltage only.

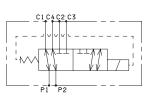
TAB. 2 - VARIANTS

VARIANT	CODE
No variant (without connectors)	S1(*)
Viton	SV(*)
Rotary emergency button	P2(*)(**)
Emergency button	ES(*)
AMP Junior connection	AJ(*)
Bobina con fili (250 mm)	FL
with flying leads (130 mm) and integr. diode	e LD
Deutsch connection with bidir. diode	CX
Other variants available on request.	

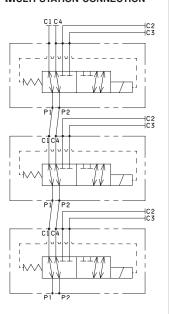
(*) Coils with Hirschmann and AMP Junior connection supplied without connectors. The connectors can be ordered separately, CAP. I • 20

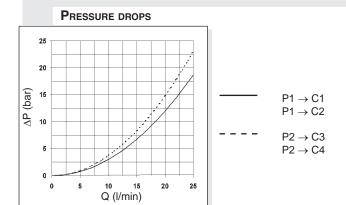
(**) P2 Emergency tightening torque \max . 6÷9 Nm / $0.6 \div 0.9$ Kgm with CH n. 22

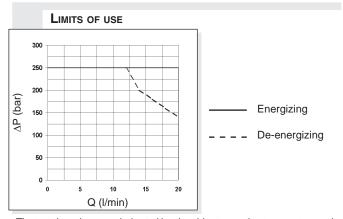
HYDRAULIC SYMBOLS SINGLE ELEMENT



Multi station connection

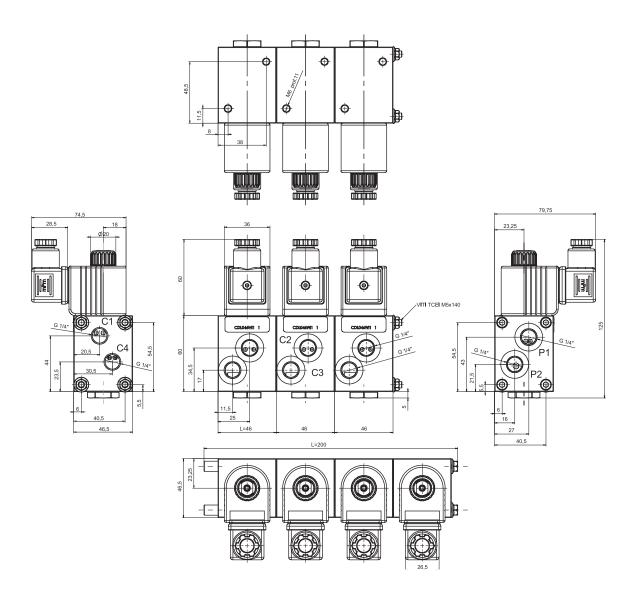






The tests have been carried out with solenoids at operating temperature and a voltage 10% less than rated voltage with a fluid temperature of 50 $^{\circ}$ C. The fluid used was a mineral oil with a viscosity of 46 mm²/s at 40 degrees C.

OVERALL DIMENSIONS



Tighten the screws to a torque of 5 Nm (0.5 Kgm) Fixing screws with material specifications min. 8.8

No. of elements	No. of way	L (Length)	Weight (Kg)	Fixing screws	Kit spare part code* (rods and studs)
1	06	46	1.05	_	_
2	08	100	2.20	TCEI M5x95	V89.54.0020
3	10	145	3.30	TCEI M5x140	V89.54.0021
4	12	200	4.45	TCEI M5x194 (special rods)	V89.54.0022

(*) For multiple composition rods and studs are available.

Support plane specifications



